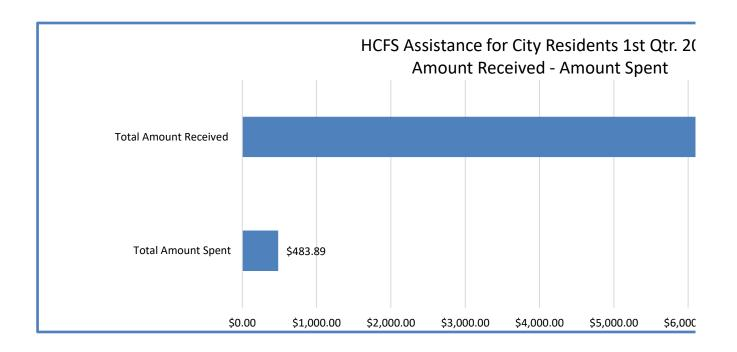
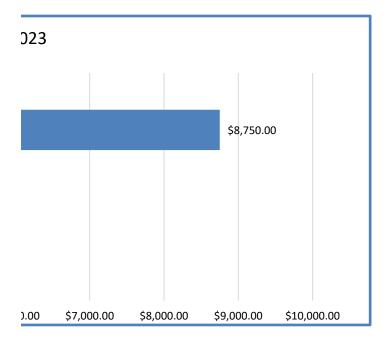
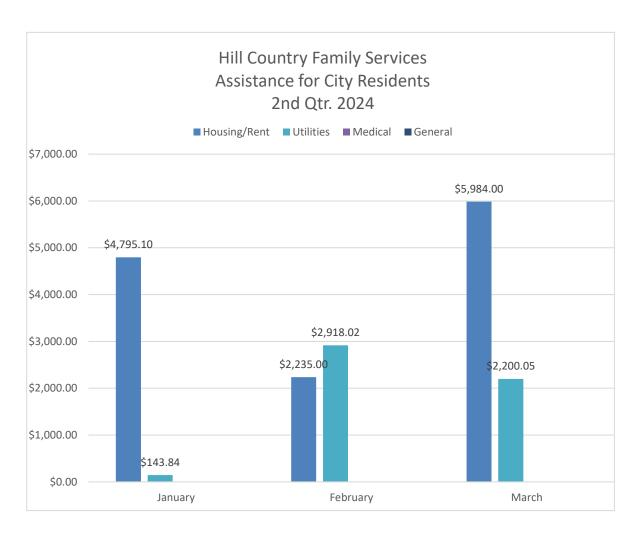


City Residents	October	November	December	1st Qtr. Total
Housing/Rent	\$0.00	\$0.00	\$0.00	\$0.00
Families	0	0	0	0
Utilities	\$417.69	\$66.20	\$0.00	\$483.89
Families	1	1	0	2
Medical	\$0.00	\$0.00	\$0.00	\$0.00
Families	0	0	0	0
General	\$0.00	\$0.00	\$0.00	\$0.00
Families	0	0	0	0
Youth & Edu.	0	\$0.00	\$0.00	\$0.00
Families	0	0	0	0

Total Amount Spent	\$483.89
Total Amount Received	\$8,750.00

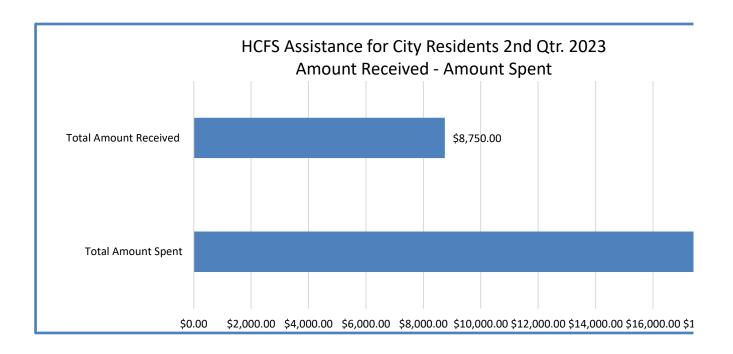


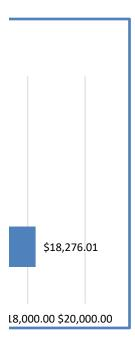


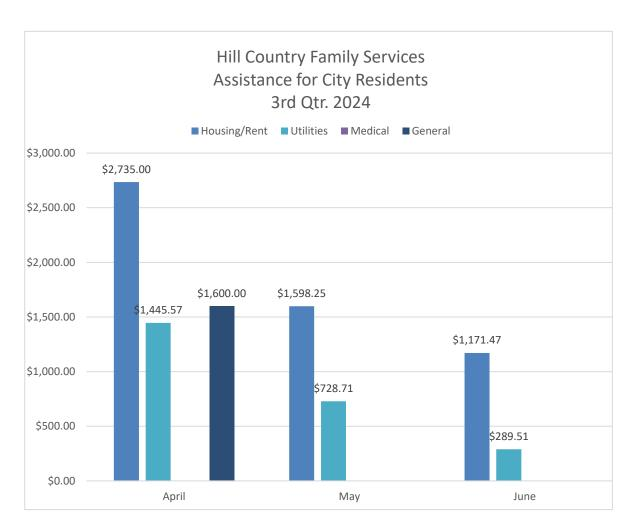


City Residents	January	February	March	2nd Qtr. Total
Housing/Rent	\$4,795.10	\$2,235.00	\$5,984.00	\$13,014.10
Families	3	2	5	10
Utilities	\$143.84	\$2,918.02	\$2,200.05	\$5,261.91
Families	1	7	11	19
Medical				
Families				
General				
Families				
Youth & Edu.				
Families				

Total Amount Spent	\$18,276.01
Total Amount Received	\$8,750.00

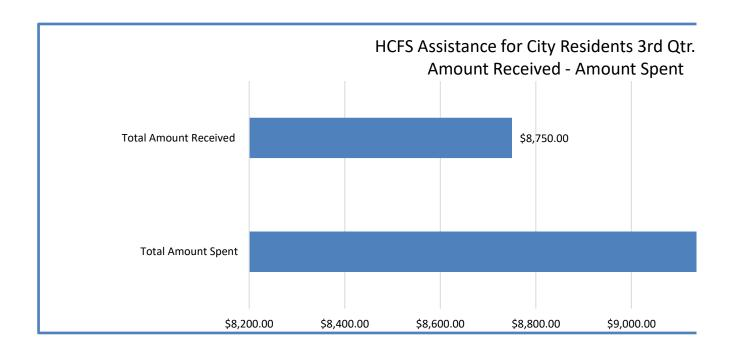


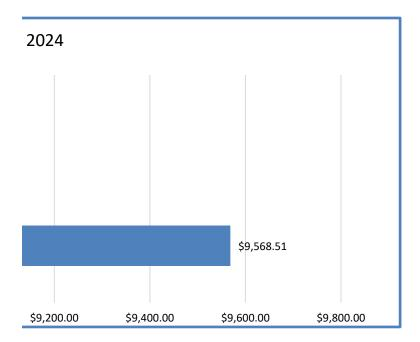




City Residents	April	May	June	3rd Qtr. Total
Housing/Rent	\$2,735.00	\$1,598.25	\$1,171.47	\$5,504.72
Families	2	2	2	6
Utilities	\$1,445.57	\$728.71	\$289.51	\$2,463.79
Families	10	3	1	14
Medical				
Families				
General	\$1,600.00			\$1,600.00
Families	2			2
Youth & Edu.				
Families				

Total Amount Spent	\$9,568.51
Total Amount Received	\$8,750.00







City Residents	July	August	September	4th Qtr. Total
Housing/Rent				\$0.00
Families				0
Utilities				\$0.00
Families				0
Medical				\$0.00
Families				0
General				\$0.00
Families				
Youth & Edu.				
Families				

Total Amount Spent	\$0.00
Total Amount Received	\$8,750.00

